# American Society and Public Policy Fall 2020

Lecture 1 September 2, 2020

# Introductions of Course Staff Theda Skocpol Mary Waters

### Introduction of Course Staff

Elizabeth Thom
Tyler Woods
Aaron Fernandez
Brianna Castro

### **Course Expectations**

- Attendance at Lecture and Section
- Cameras on if possible
- Use chat and raise hand or wave!
- Interaction is important
- Assume good intentions and forgive mistakes
- Disagreement is great, but don't make it personal
- Ask questions, no question is dumb

### **Themes**

- Domestic, not foreign policy
- Society—economic, civic, social changes
- Policy—broad questions of social provision, social membership and opportunity.
  - Social provision
  - Immigration
  - Covid crisis

### Plan for the Course

- Read the syllabus!
- Four short papers, (two collaborative) and a final take home.
- Participation in section and a few lecture quizzes.
- Four parts to course
  - Trends in economic, social and political life
  - Social protection
  - Covid pandemic
  - Immigration

### **Breakout Rooms**

- Who are you? Where are you now?
- What are you hoping to learn in the class?
   Why are you taking it?
- Where do you get your news? How closely do you follow the news?

## Report back from Breakout Rooms

### What should we care about?

- Poverty
- Wealth Inequality
- Income Inequality
- Inequality and Demographic Characteristics
  - Race, Ethnicity, Gender, Region, Age
- Economic and Social Mobility
  - Equality of opportunity
  - Equality of result

### **Definitions**

- Wealth: a household's assets. Savings, real estate, investments minus debt.
- Income is the money coming into a household, from wages, dividends, cash transfers from govt.
- Wealth disparities are much greater (3 times) than income disparities.

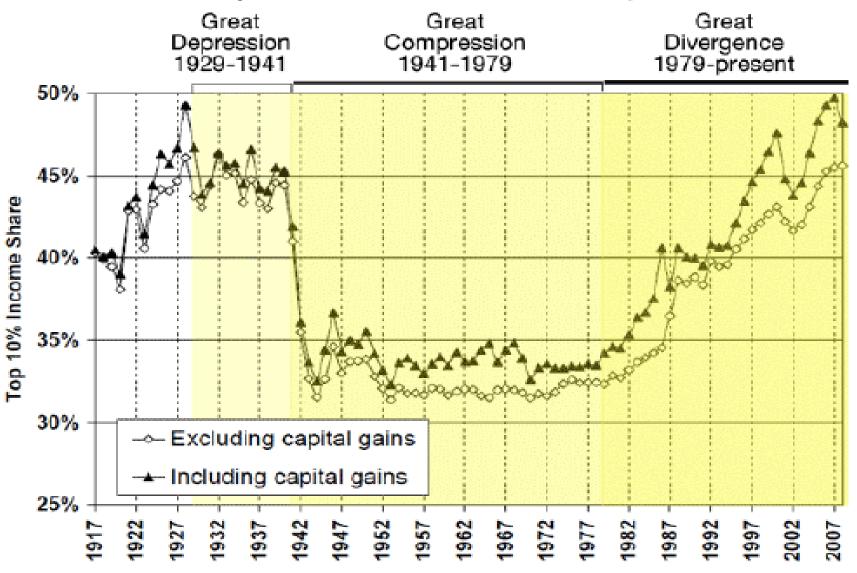
# Historical Trends in Income Inequality

- Peak Income Inequality in the 1920s
- Then the Depression Hit 1929-1941
- The Great Compression—1941-1973
- The Great Divergence—1973-2020

# Inequality Roadmap

- The Great Compression 1941-1973
- The Great Divergence 1973-now
- Highly Educated had large increases
- Low educated had stagnation or decline
- Low educated men saw greatest declines
- Women's earnings increased

The Top Ten Percent Income Share, 1917 - 2008



Income is defined as market income (and excludes government transfers). In 2008, top decile includes all families with annual income above \$109,000.

Source: Thomas Piketty and Emmanuel Saez.

# 1970s as a pivotal decade

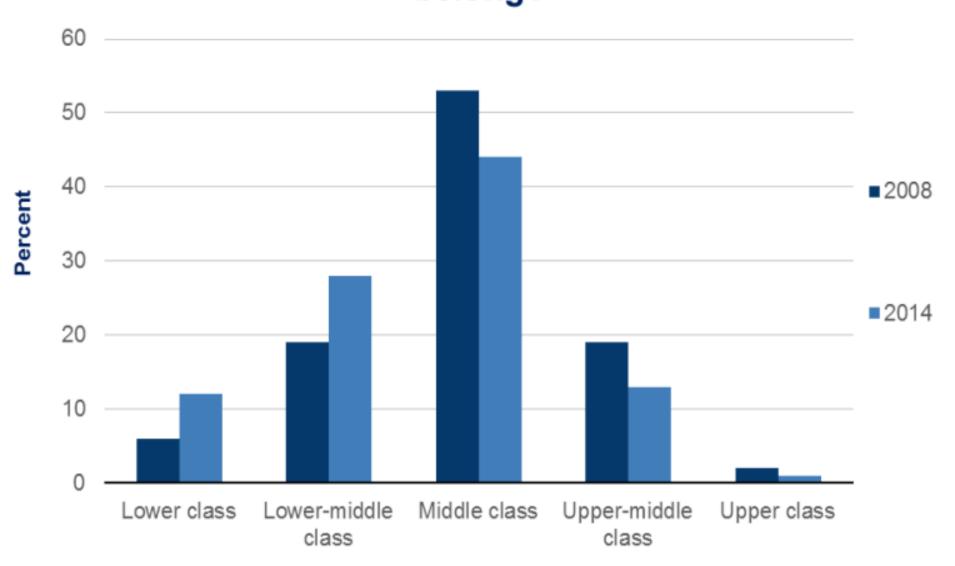
- Rise in social equality and rise in economic inequality
  - Social equality, inclusiveness. Extending the civil rights revolution.
  - Rising influence of free market principles in shaping public policy. "Neoliberalism"
- This is also the decade when immigration really started to transform the racial and ethnic composition of the U.S.

### 2018 Household Income, U.S.

Quintile	Range	Mean
Lowest	0-25,600	13,775.
Second	25,600-50,000	37,293
Third	50,000-79,542	63,572
Fourth	79,542-130,000	101,570
Тор	130,000-top	233,895

Source: 2019 Current Population Survey

# To which social class would you say you belong?



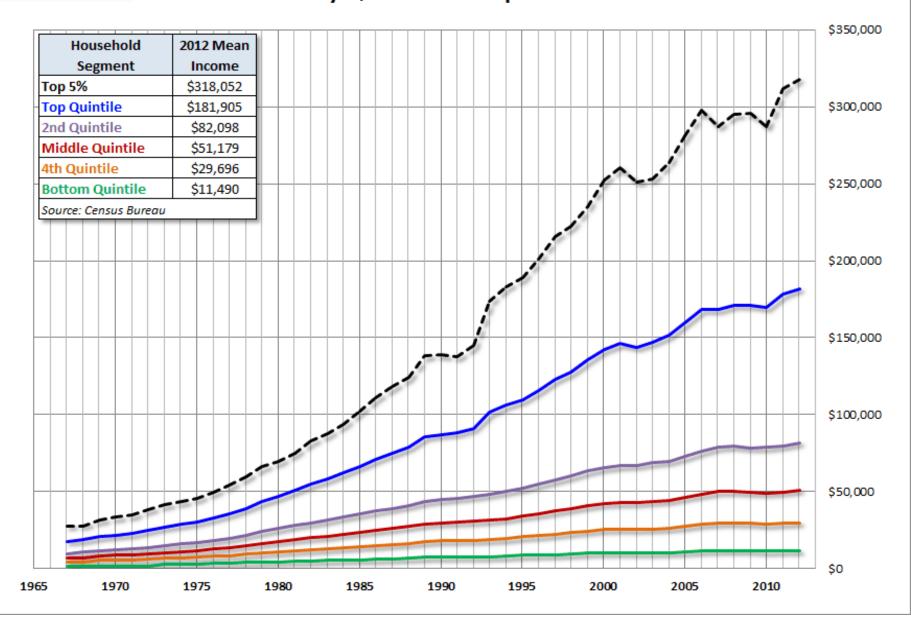
Source: Pew Research Center for the People and the Press/USA Today, 2014.



Source: Census Bureau Data from 1967-2011

#### Mean (Average) Household Income By Quintile and Top 5%

dshort.com



# Changes in the U.S.

#### Since the 1970s

- Income inequality has grown a great deal
- The labor market has restructured with a hollowing out of jobs in the middle. (David Autor, MIT Economics)
- Incarceration has grown to unprecedented levels
- US has become more diverse in terms of race and ethnicity and immigrant generation.
- Families have become more diverse with more forms of family life. Men and women have had different economic trajectories.

### Wealth Inequality

https://youtu.be/QPKKQnijnsM

### Pie:

https://www.youtube.com/watch?v=DANUXO
 -GQwU